5

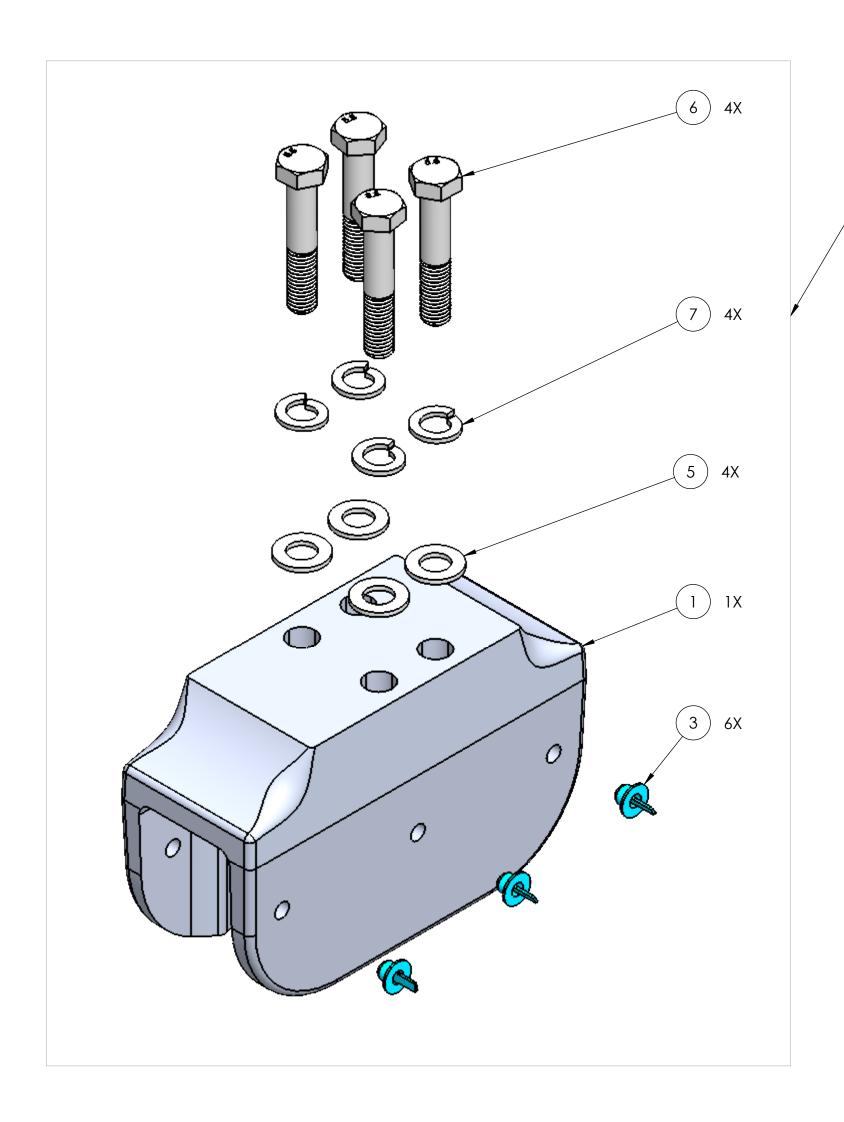
DATE APPRVD. REV NO. ECN NO. ZONE DESCRIPTION

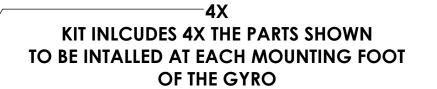
3

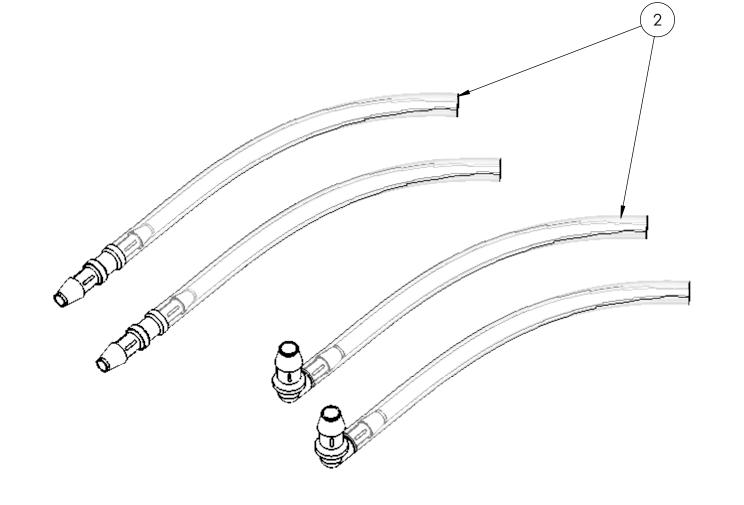
1) THIS GROUP OF COMPONENTS IS OFFERED AS AN OPTIONAL MEANS OF INSTALLING THE SK6 GYRO USING BONDING ADHESIVE INSTEAD OF A DIRECT BOLT -IN METHOD. SEE BOND-IN INSTALLATION GUIDELINE DWG. # 90399 FOR BOLT TORQUE SPECIFICATIONS AND OTHER IMPORTANT INFORMATION.

NOTE:

2) HARDWARE IS INCLUDED: M12-1.75 X 65mm LG. CLASS 8.8 HEX HEAD CAP SCREWS, SPLIT LOCK WASHERS AND FLAT WASHERS. SEAKEEPER RECOMMENDS USING LOC-TITE 243 BLUE THREAD SEALANT DURING ASSEMBLY. TORQUE TO 65 FT/LBS. (88 Nm)







7	60428	WASHER, SPLIT LOCK, M12	16
6	60350	SCREW, HX HD CAP, M12X1.75, 65mm LG, GRADE 8.8	16
5	60252	WASHER, FLAT M12 DIN125 8.8	16
4	40370	SK9 SADDLE DECAL SHEET	1
3	40264	PLUG, ADHESIVE INJECTION HOLE, BLUE	24
2	11281	ADHESIVE INJECTION NOZZLE FITTING AND TUBE KIT	2
1	10978	SK5 FINISH MACHINED SADDLE	4
ITEM NO.	PART NUMBER	DESCRIPTION	QTY.

	PROPRIETARY A	AND CONFIDENTIAL	SEAKEE	DF	P [*]	
	THE INFORMATION CONTAINED IN THIS DRAWING IS THE SOLE PROPERTY OF SEAKEEPER INCORPORATED. ANY		Seakeeper Inc. 44425 Pecan Court, Suite 151 California, MD 20619			
WEIGHT - LBS :	REPRODUCTION IN PART OR AS A WHOLE WITHOUT THE WRITTEN PERMISSION OF SEAKEEPER IS PROHIBITED.		SK6 BOND-IN KIT			
MATERIAL:	WHK	DATE: 12JUL2016	DWO NUMBER	I DEV NO	I OUEET NO	
	ENG APPR:	DATE:	DWG NUMBER	REV. NO.	SHEET NO.	
	PROD APPR:	DATE:	90401		1 OF 1	

6

1 OF 1